


HARDSCAPE | DECKING | OUTDOOR LIVING | WATER FEATURES




VISIT OUR SHOWROOM

1090 Zion Road, Bellefonte 814-353-8300 **jrsstatecollege.com** 





BEST





**Trex**Select<sup>®</sup> EARTH TONES

The perfect pairing of price and minimal maintenance.






NATURALS

The beauty of wood with

the ease of composite.


SS



**Trex**Enhance<sup>®</sup> **Trex**Enhance<sup>®</sup> BASICS

> Priced to put the pressure on treated lumber.





Pebble Grey Foggy Wharf Winchester Grey Rocky Harbor Saddle **Toasted Sand** 

Woodland Brown




LIMITED RESIDENTIAL AND FADE & STAIN WARRANTIES: (25) 25 YR

= \* \* \* \* \*



## **ALUMINUM RAILING**

### SONIC SYSTEMS



**SONIC ALUMINUM RAILING** SLEEK • CONTEMPORARY • COST EFFECTIVE

### FEATURES

- 6' X 8' LENGTHS IN 36" HEIGHT (SQ. BALUSTERS)
- ENGINEERED & TESTED TO ICC STANDARDS
- BOXED KITS INCLUDE BRACKETS & HARDWARE
- RATTLE-FREE SYSTEM SELF-CENTERING BRACKETS
- AAMA 2604 POWDER COATING LIMITED LIFETIME WARRANTY



Bottom Rail

Top Rail

BLACK VINY

EAR FADE WARRAN

### SONIC BEVELED VINYL RAILING

STYLISH • CONTEMPORARY • BOLD

#### **FEATURES**

- 36" OR 42" HEIGHT OPTIONS
- 6' & 8' (10' IN 36") LENGTHS
- LIMITED LIFETIME WARRANTY
- VINYL OR ALUMINUM BALUSTERS
- NO VISIBLE HARDWARE OR SCREWS
- ENGINEERED & TESTED TO ICC STANDARDS
- ALUMINUM CHANNELS TOP & BOTTOM
- SNAP ON SCREW COVERS BOX KITS



#### VISIT OUR SHOWROOM TO SEE EVEN MORE OPTIONS

### **SONIC 24 VINYL RAILING**

TRADITIONAL • CLASSIC • ECONOMICAL



### **FEATURES**

- 36" OR 42" HEIGHT OPTIONS
- 6' & 8' (10' IN 36") LENGTHS
- LIMITED LIFETIME WARRANTY
- VINYL OR ALUMINUM BALUSTERS
- NO VISIBLE HARDWARE OR SCREWS
- ENGINEERED & TESTED TO ICC STANDARDS
- ALUMINUM CHANNELS TOP & BOTTOM
- SNAP ON SCREW COVERS BOX KITS



# **CONCRETE MASONRY PANEL**



- Superior strength made specifically for outdoor use.
- Resistance to harsh temperatures and climates.
- Freeze/thaw stable for greater longevity.
- Abrasion and impact resistance.
- Quick and efficient installation!



#### **Panel Offerings**





# **CUSTOM OUTDOOR KITCHENS**

- Get outside more, unplug, enjoy time alone or hosting family and friends with an expanded living space.
- Install on existing patio or deck
- Choosing a home remodeling project that includes creating or adding to an outdoor living area can set the stage – patio, deck or rooftop – for an outdoor kitchen.

#### BENEFITS OF HAVING YOUR OWN OUTDOOR KITCHEN:

- Increases the Value of the Home
- Great for Entertaining
- Expands the Living Space
- Makes Cooking Easier
- Convenience
- Save on Utility Bills
- Save Money vs. Eating Out





7.5' S Custom Kitchen



15' L Custom Kitchen



10' S Custom Kitchen



20' L Custom Kitchen

## **OUTDOOR WOOD-FIRED OVENS**



Naturally aspirated outdoor wood fired ovens



	Karma 42"	EXTERIOR DIMENSIONS Oven Only including Stack H 49.5" W 42" D 40" Stand Only H 40" W 50" D 41"	INTERIOR DIMENSIONS 35.5" x 31.5" = 1118 sq. in. Weight: 338 lbs.	
	1 0 0	304 Stainless Steel	Tight Woven Fire Blanket Fiber Top and Bottom	1 1/4" thick Tuscan-style Pizza Brick
TETE	T	Karma 32"	EXTERIOR DIMENSIONS	INTERIOR DIMENSIONS
Ű.			Oven Only including Stack H 49.5" W 33" D 30.5"	27.5" x 23.6" = 649 sq. in.
	The second second		Stand Only H 40" W 41" D 31"	Weight: 206 lbs.
Karma		CONSTRUCTED WITH 304 Stainless Steel	INSULATION Tight Woven Fire Blanket Fiber Top and Bottom	COOKING SURFACE 1 1/4" thick Tuscan-style Pizza Brick
	Et p	Karma 25"	EXTERIOR DIMENSIONS Oven Only including Stack H 37" W 27" D 25"	<b>INTERIOR DIMENSIONS</b> 20" x 20" = 400 sq. in.
Karma	Karma		Base Only H 4" W 27.5" D 25"	Weight: 119 lbs.
			CONSTRUCTED WITH 304 Stainless Steel	INSULATION Tight Woven Fire Blanket Fiber Top and Bottom
		Lil Luigi	EXTERIOR DIMENSIONS	INTERIOR DIMENSIONS
T	Î	Portable Wood-	Oven Only including Stack H 34" L 33" W 17.5"	13" x 13" = 169 sq. in.
		Fired Oven		Weight: 42 lbs.
- A		Hinged front door, sight window, high temp thermometer, removable stack, foldable legs	CONSTRUCTED WITH 430 Stainless Steel	INCLUDES Cutter, Peel, Cover and Poker

## **OUTDOOR FIRE FEATURES**

#### **Outdoor Living Series**









#### Wood & Gas Fireplaces



#### **Bar-Height Tables**



#### **Custom Series**









## **FIREPLACE INSERTS**



**FIRE PIT PIONEERS** 

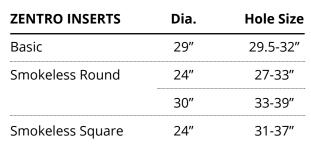
Breeo built the very first Smokeless Fire Pit way back in 2011, and their product line and team have been updating and expanding ever since.





STAND ALONE	Dia.
X Series	19"
X Series	24″













ACCESSORIES		
Ash Removal Tool		
Kettle Hook	19"	
	24″	
Outpost with Grill	19″	
	24″	
1 Gallon Cast Iron Kett	tle	
1.5 Gallon Cast Iron Ke	ettle	~
1 Gallon Cast Iron Kett	19" 24" tle	

2.25 Gallon Cast Iron Kettle





## **GAS INSERTS**



#### Patented, Sound-Reactive Fire Technology

Put on an incredibly entertaining display of fire by making the flames dance to the beat of music & listen with the integrated sound system.

- For versatile listening options connect using Bluetooth, USB, or auxiliary.
- Kit includes Gas Insert, Touch Screen Controller, Speakers, and LED Light Strip







The Best Room in the House Isn't in the House At All



## Fire Gear is offered in two types of burner and three ignition systems

STAINLESS STEEL BURNER

- Traditional gas fire pit insert
- 50,000-75,000 BTU

#### PRO SERIES BURNER

- Features a brass burner with less ports, creating a taller, hotter flame.
- 100,000-140,000 BTU

#### **Ignition system**

AWS (ELECTRIC IGNITION)

• Requires electrical hookup with Safety Shutoff

TMSI

• Battery operated manual spark with Safety Shutoff

ΜT

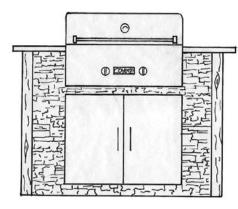
Manual key valve and ignition



PRO SERIES SQUARE BURNER

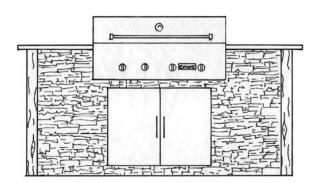


STAINLESS SERIES SQUARE BURNER



### 4' Kitchen

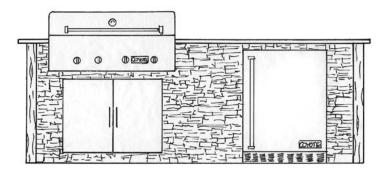
- Island Structure: 3'6" W x 30" D x 34" H
- Countertop: 4' W x 36" D x 1.5" H
- Summerset- 26" Sizzler Grill- 36,000 BTU's
- 26" double access doors



### 6' Kitchen

- Island Structure: 5'6" W x 30" D x 34" H
- Countertop: 6' W x 36" D x 1.5" H
- Summerset- 32" Sizzler Pro Grill- 56,000 BTU's with 15,000 BTU IR Back Burner. LED illuminated knobs.
- 26" double access doors





### 8' Kitchen

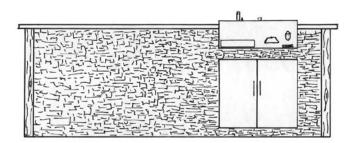
- Island Structure: 7'6" W x 30" D x 34" H
- Countertop: 8' W x 36" D x 1.5" H
- Summerset- 32" Sizzler Pro Grill- 56,000 BTU's with 15,000 BTU IR Back Burner. LED illuminated knobs.
- 26" double access doors
- 21" Summerset Refrigerator

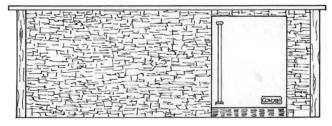


は記述が歴史
堂

### **Bar with Storage**

- 8' of seating space
- 37.5" bar height with 10" overhang on back side
- Summerset double access doors with two drawers



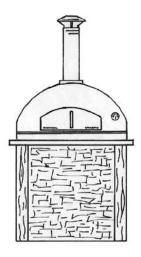


### **Bar with Refrigerator**

- 8' of seating space
- 37.5" bar height with 10" overhang on back side
- 21" Summerset Refrigerator

### Wet Bar

- 8' of seating space
- 37.5" bar height with 10" overhang on back side
- Summerset Refreshment Center
- 26" double access doors



### Pizza Oven Stand

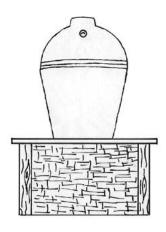
- Island Structure: 30" W x 30" L x 36" H
- Countertop: 36" W x 36" D x 1.5" H
- WPPO Karma Series Pizza Oven
- Can be added to any Kitchen or Bar
- Can be purchased without Pizza oven for extra countertop space or use as a large pillar



#### 


#### VISIT OUR SHOWROOM TO SEE EVEN MORE OPTIONS





### Kamado Stand

- Island Structure: 30" W x 30" D x 17.5" H
- Countertop: 36" W x 36" D x 1.5" H
- Asado Smoker, Sear & Grill Option
- Can be added to any Kitchen or Bar
- Can be purchased without Asado for use as a small pillar




### Wood Fire Pit

- + Structure: 30" W x 30" D x 17.5" H
- Countertop: 36" W x 36" D x 1.5" H
- Custom Fabricated Stainless Steel Fire Pit Insert



### **Gas Fire Pit**


- Structure: 30" W x 30" D x 17.5" H
- Countertop: 36" W x 36" D x 1.5" H
- Firegear Push Button Start 20" Stainless Steel Burner (LP or NG)
- Glass sold separately



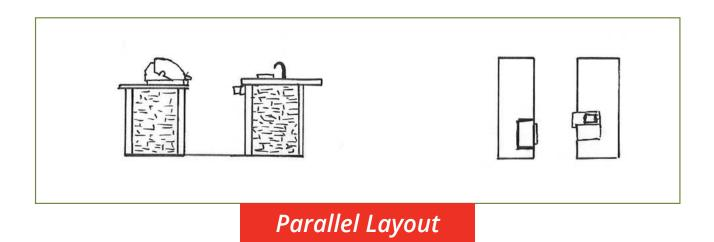
### Fireplace


- Structure: 60" W x 24" D x 42" H
- Custom Fabricated Stainless Steel Fireplace Pit Insert with 18"x36" opening
- HPC Push Button Start 27" H-style Burner (LP or NG)
- Logs and lava rock sold separately





### L Shape Layout





Linear Layout

### **Color Selection**

#### Structure and Color options

### Stone





Dry Stack - Gray

Dry Stack - Brown

### Barn Wood





Barnwood - Gray

Barnwood - Brown

### **Corner Selection**



Brown


Gray

### Countertop









Bluestone

## WEATHERPROOF CABINETRY



#### Outdoor Cabinets Built to Last a Lifetime

Weatherproof outdoor cabinetry made from solid HDPE, backed by a LIFETIME WARRANTY





Werever cabinets are meant to be outdoors. These durable, waterproof cabinets are beautiful not only on the outside but on the inside too. Look closely and you'll see the fine craftsmanship that goes into every cabinet we create. Each impeccably designed cabinet is built to uncompromising standards, using solid High Density Polyethylene (HDPE) that has been engineered specifically for outdoor use.

Waterproof Stain Resistant Fade Resistant / UV Stable Interlocking Joints Made in America Free Custom Design Recyclable



**Unique HDPE-to-HDPE** Drawer Slides are hardware-free, glide smoothly and won't wear out.

Hardware-free means there are no metal slides to rust or collect debris.





## WEATHERPROOF CABINETRY







The leveling system allows perfect leveling on sloped or uneven surfaces.



Stainless steel connectors are used to secure adjacent cabinets and are easy to install.



Interior shelves are easily adjustable with movable pins and a notched design that keeps the shelves from sliding forward.



**Optional toe kick panels** conceal the adjustable legs and are easily removed for cleaning.

#### **VISIT OUR SHOWROOM TO SEE EVEN MORE OPTIONS**





## **WATER FEATURES**



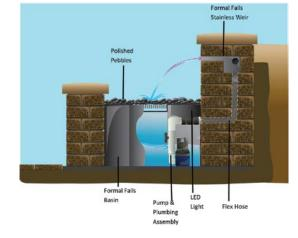
Water Features provide a focal point to your landscape or hardscape project. The sound of running water is relaxing and peaceful.





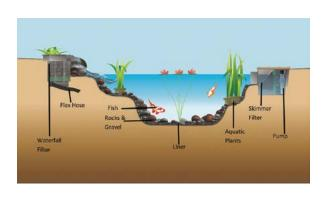
#### **BUBBLE ROCK/FOUNTAIN**

SPACE: Small footprint, Approx. 4'x4' COST: Starting at \$1,500 MAINTENANCE: Low Maint, Pull pump for Winter



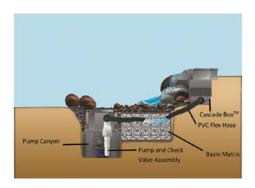
#### FORMAL FALLS

SPACE: Small footprint, fits into hardscape projectCOST: Custom pricing based on projectMAINTENANCE: Low Maint, pull pump for Winter



#### **KOI POND**

SPACE: Medium to Large footprint, 6x8' to Custom COST: Starting at \$8,000 MAINTENANCE: High Maint, Spring and Fall Cleaning with regular Summer Maint. Pull pump or leave running in Winter



#### PONDLESS WATERFALL

SPACE: Medium to large footprint, 3-17' long COST: Starting at \$5,500 MAINTENANCE: Medium Maint, pull pump for Winter

## **POOLSIDE WATER FEATURES**

Boulder, rock and masonry features can add natural beauty and a special type of tranquility to the pool area of your home. These can be used to create features such as waterfalls, boulder formations, grottos, steps, rock gardens and more.

CONTACT US TODAY OR STOP BY OUR SHOWROOM TO BEGIN MAKING YOUR BACKYARD DREAM A REALITY!
















## **SHOWROOM GALLERY**





## **SHOWROOM GALLERY**





## VISIT OUR SHOWROOM

1090 Zion Road, Bellefonte 814-353-8300

jrsstatecollege.com



## VISIT OUR SHOWROOM

1090 Zion Road, Bellefonte 814-353-8300

### jrsstatecollege.com







JRSLandscaping







